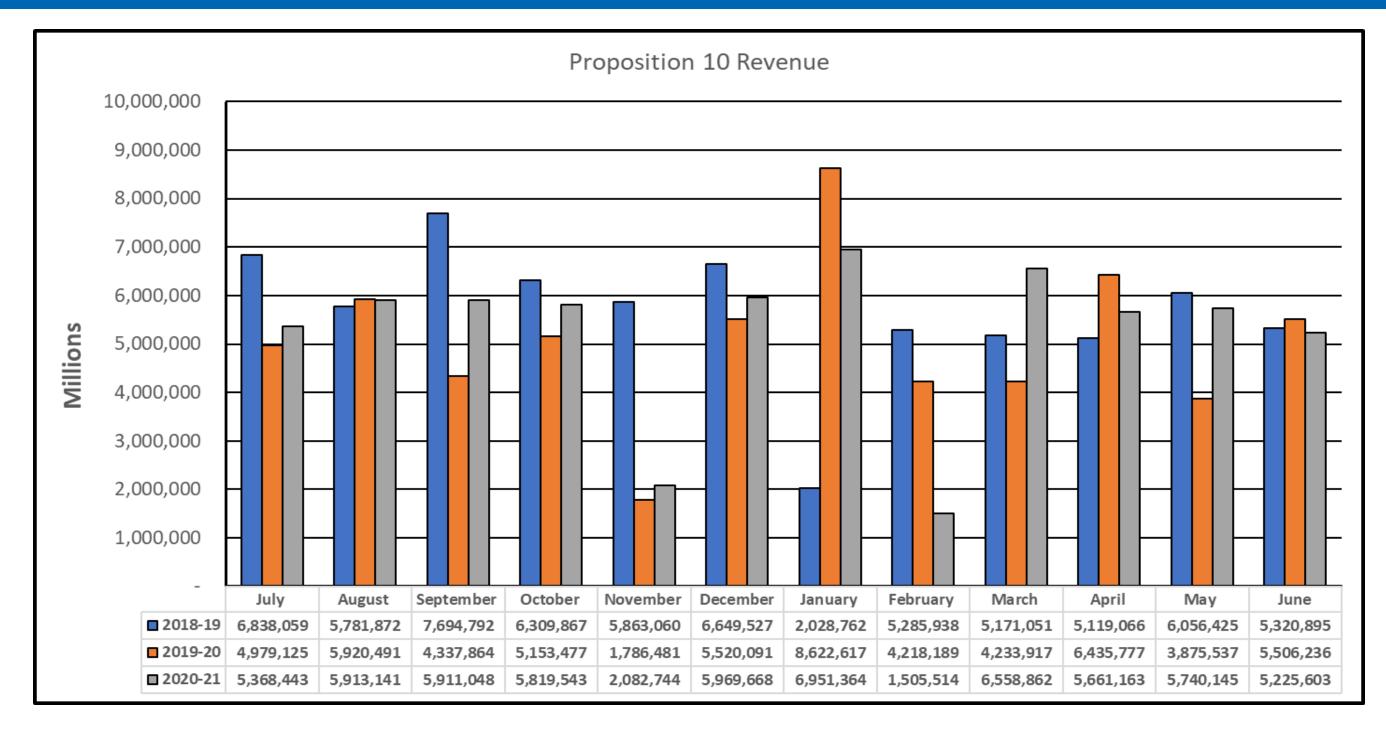


First 5 State Commission Meeting
July 22, 2021



Three-Year revenue comparison by month for State Commission



Total Revenue by Fiscal Year

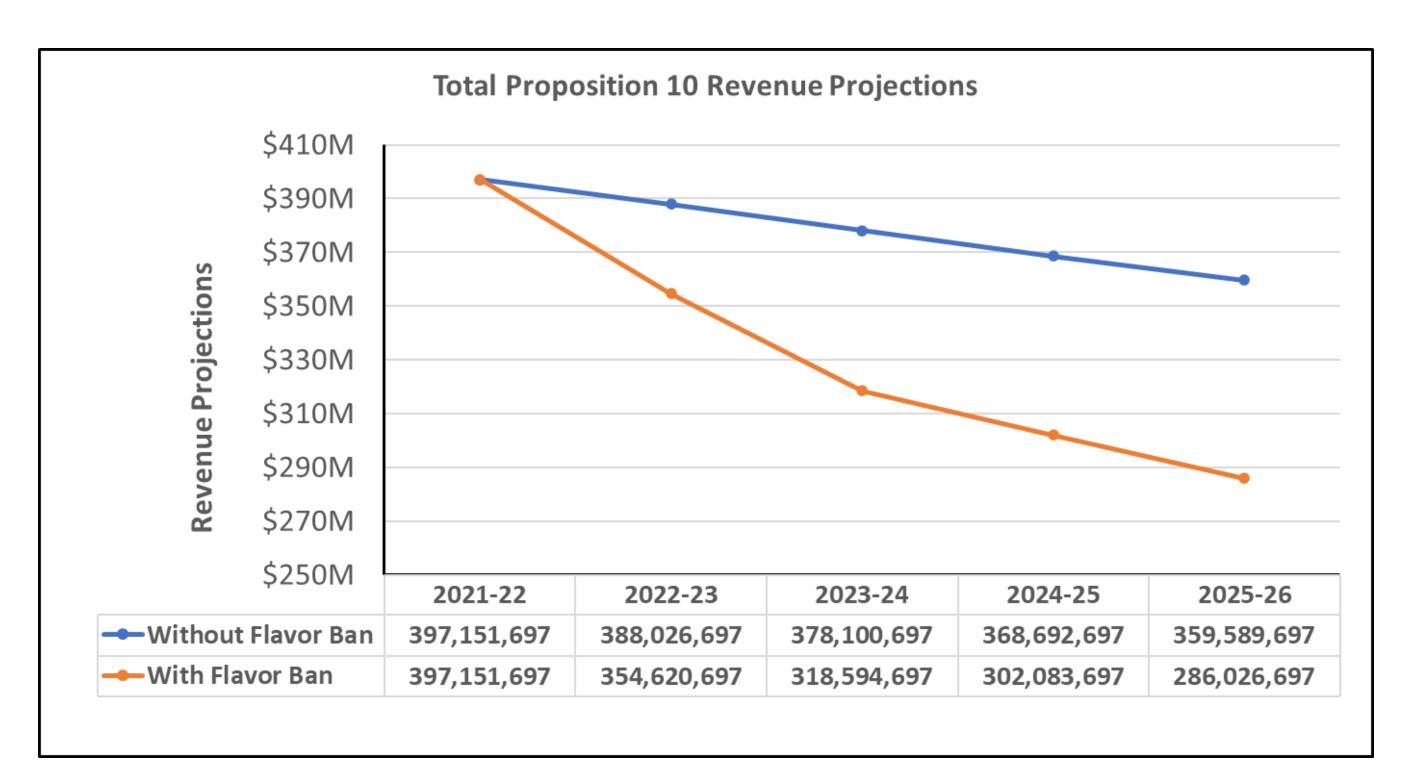
FY 18-19 \$68,119,320

FY 19-20 \$60,589,809

FY 20-21 \$62,707,245



Revenue Projections FY 2021-22 through FY 2025-26



Revenue projections capture Proposition 10 and Proposition 56 backfill, Surplus Money Investment Fund (SMIF), less Statewide Assessments, Administrative Costs and Proposition 99 Backfill.



Revenue Projections FY 2021-22

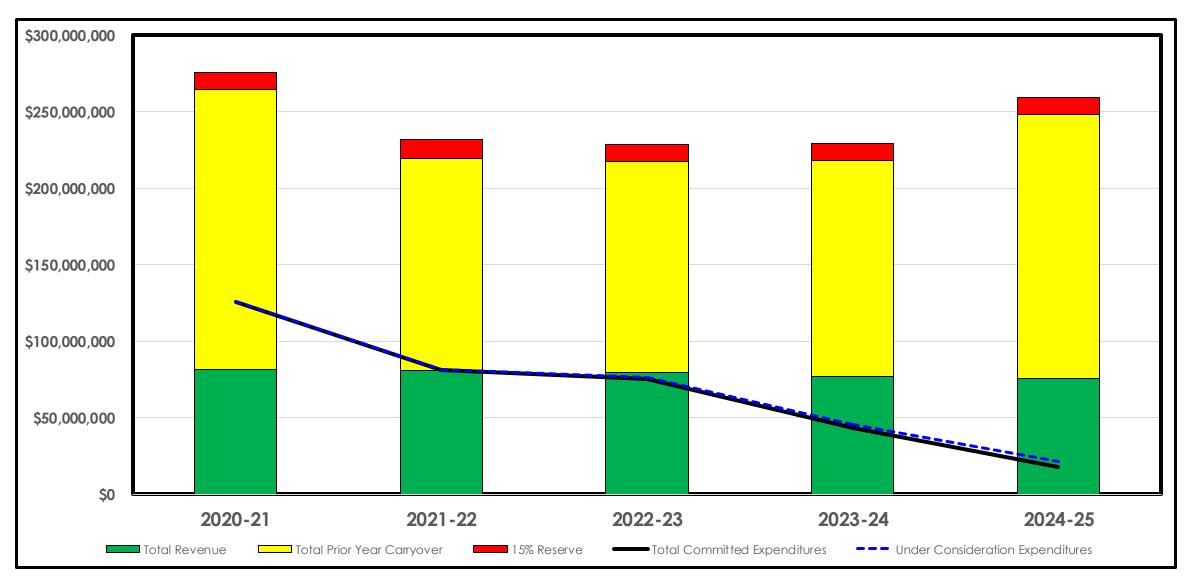
Revenue Projections							
Proposition 10	\$	330,069,000					
Proposition 56	\$	93,464,000					
SMIF Interest	\$	225,055					
Less Assessment/Costs	\$	(14,850,358)					
Less Prop 99 Backfill	\$	(11,756,000)					
Available to Transfer	\$	397,151,697					

County Commission (80%) \$317,721,358

State Commission (20%) \$79,430,339



PROJECTED Revenue, Committed Expenditures, and Under Consideration Expenditures by Fiscal Year



	2020-21	2021-22	2022-23	2023-24	2024-25
Total Prior Year Carryover	\$182,952,934	\$138,679,812	\$138,074,579	\$140,886,626	\$172,731,639
Total Revenue	\$81,524,304	\$81,102,451	\$79,277,451	\$77,292,251	\$75,410,651
Total Committed Expenditures	\$125,797,426	\$81,457,685	\$75,659,540	\$43,188,286	\$17,741,011
Under Consideration Expenditures	0	250,000	805,865	2,258,953	3,830,648
15% Reserve	\$11,600,395	\$11,914,551	\$11,640,801	\$11,343,021	\$11,060,781
Net After Reserve	\$127,079,417	\$126,160,027	\$129,245,824	\$161,388,617	\$215,509,850



Questions?



